

### **Batts Combe HGV speed monitoring**



▲ HGVs at/below 15mph: (No. of HGVs monitored: 69)

**20** Average speed recorded: TIPH  $\blacktriangle$  HGVs at/below 15mph:  $\boxed{85}_{\%}$ (No. of HGVs monitored: 155)

July 2024

June 2024

Data unavailable

May 2024 Average speed recorded: TIPH ▲ HGVs at/below 15mph: (No. of HGVs monitored: 56)

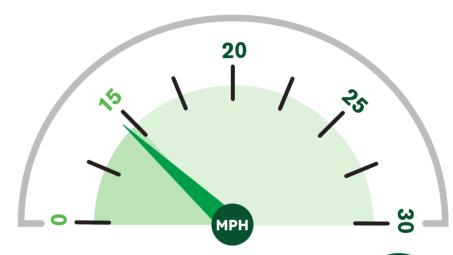
# April 2024



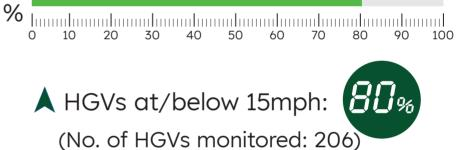
Average speed recorded: TIPH



### March 2024



Average speed recorded: TIPH

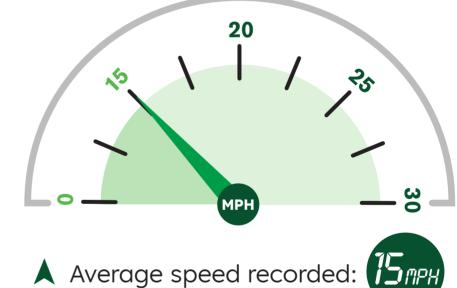


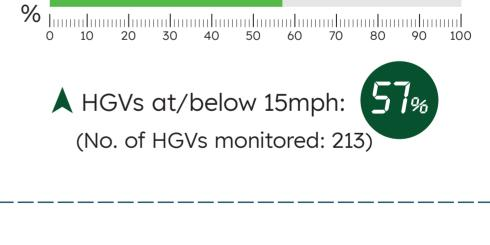
## February 2024



▲ HGVs at/below 15mph: (No. of HGVs monitored: 228)

## January 2024

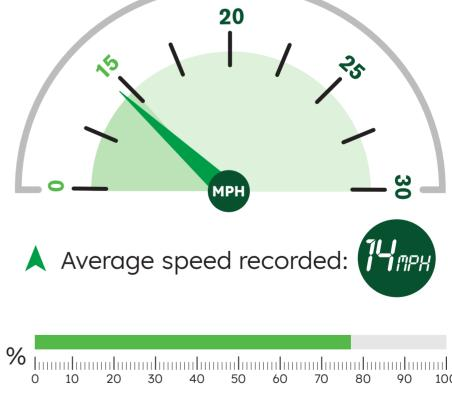




December 2023

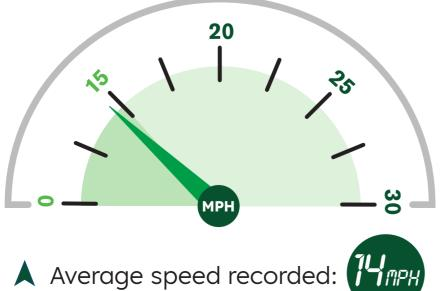
Data unavailable

November 2023



▲ HGVs at/below 15mph: (No. of HGVs monitored: 61)





▲ HGVs at/below 15mph: (No. of HGVs monitored: 31)



September 2023

Average speed recorded: The MPH



▲ HGVs at/below 15mph: (No. of HGVs monitored: 37)



#### **HGV** vehicles average recorded speed

